



🔪 Letter Write – c

Put your pencil by the • and trace over the big letter. Do it again with different coloured pencils. Trace the other letters and then write the letter.













Capital Letter Write – C

Put your pencil by the • and trace over the big letter. Do it again with different coloured pencils. Trace the other letters and then write the letter.







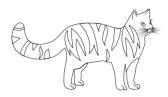






Hide and Seek

angle Find the letter $oldsymbol{c}$ in each word and trace over it. Colour the pictures.











ot



Letter Write – a

Put your pencil by the • and trace over the big letter. Do it again with different coloured pencils. Trace the other letters and then write the letter.













Capital Letter Write – A

Put your pencil by the • and trace over the big letter. Do it again with different coloured pencils. Trace the other letters and then write the letter.











Hide and Seek



Write the letter ${f a}$ in the gap to make a word. Draw a picture to match the word.





🔪 l etter Write – d

Put your pencil by the • and trace over the big letter. Do it again with different coloured pencils. Trace the other letters and then write the letter.














Capital Letter Write – D

Put your pencil by the ◆ and trace over the big letter. Do it again with different coloured pencils. Trace the other letters and then write the letter.














Hide and Seek

Find the ${f d}$ in each word and trace over it. Colour the pictures.











🕽 Letter Write – g

Put your pencil by the \bullet and trace over the big letter. Do it again with different coloured pencils. Trace the other letters and then write the letter.













Capital Letter Write – G

Put your pencil by the • and trace over the big letter. Do it again with different coloured pencils. Trace the other letters and then write the letter.







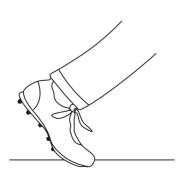







Hide and Seek

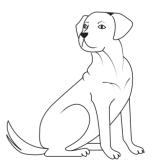
Write the letter \boldsymbol{g} in the gap to make a word. Colour the pictures.



le_



ba_



do





Letter Write – o

Put your pencil by the • and trace over the big letter. Do it again with different coloured pencils. Trace the other letters and then write the letter.














Capital Letter Write – O

Put your pencil by the \bullet and trace over the big letter. Do it again with different coloured pencils. Trace the other letters and then write the letter.












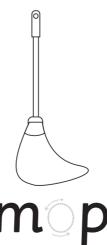
Hide and Seek



Find the \boldsymbol{o} in each word and trace over it. Colour the pictures.









pot



\lambda Letter Write – g

Put your pencil by the • and trace over the big letter. Do it again with different coloured pencils. Trace the other letters and then write the letter.













Capital Letter Write – Q

Put your pencil by the • and trace over the big letter. Do it again with different coloured pencils. Trace the other letters and then write the letter.













Hide and Seek

Write the letter **q** in the gap to make a word. Draw a picture to match the word.

ueen





🕽 Letter Write – e

Put your pencil by the • and trace over the big letter. Do it again with different coloured pencils. Trace the other letters and then write the letter.









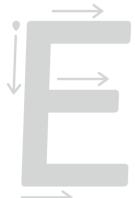




Capital Letter Write – E

Put your pencil by the • and trace over the big letter. Do it again with different coloured pencils. Trace the other letters and then write the letter.












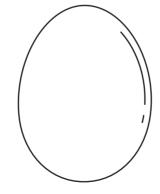


Hide and Seek


Find the letter \boldsymbol{e} in each word and trace over it. Colour the pictures.















🕽 Letter Write – s

Put your pencil by the \bullet and trace over the big letter. Do it again with different coloured pencils. Trace the other letters and then write the letter.













Capital Letter Write – S

Put your pencil by the ◆ and trace over the big letter. Do it again with different coloured pencils. Trace the other letters and then write the letter.







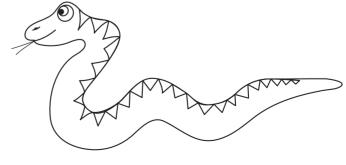




Hide and Seek

Write the letter \mathbf{s} in the gaps to make a sentence. Colour the picture.

I can hi__





Letter Write – f

Put your pencil by the \bullet and trace over the big letter. Do it again with different coloured pencils. Trace the other letters and then write the letter.







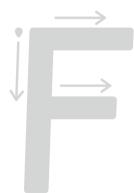




Capital Letter Write – F

Put your pencil by the • and trace over the big letter. Do it again with different coloured pencils. Trace the other letters and then write the letter.













Hide and Seek

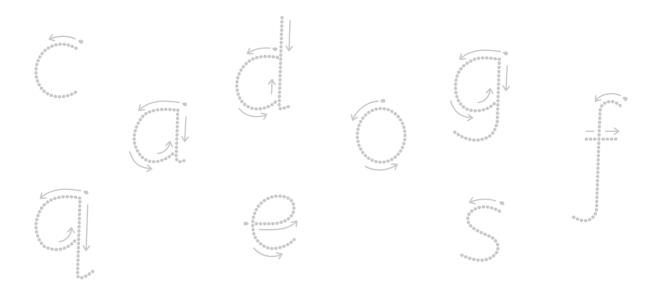
Write the letter \mathbf{f} in the gap to make a word. Draw a picture to match the word.





🔌 Letter Write

Put your pencil on the • and trace over the letters. Say the letter names.





Hide and Seek

Find the Curly Caterpillar letters hiding in the words. There may be more than one. Circle them.

cadgoqesf

Draw lines to match the words to the pictures. Colour the pictures.

duck

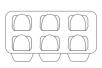
dog eggs car













🔪 Letter Write – i

Put your pencil by the • and trace over the big letter. Do it again with different coloured pencils. Trace the other letters and then write the letter.







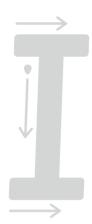




Capital Letter Write – I

Put your pencil by the • and trace over the big letter. Do it again with different coloured pencils. Trace the other letters and then write the letter.













Hide and Seek



angle Find the letter **i** in each word and trace over it. Colour the pictures.







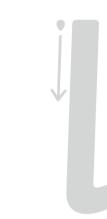




🔪 l etter Write – l

Put your pencil by the • and trace over the big letter. Do it again with different coloured pencils. Trace the other letters and then write the letter.












Capital Letter Write – I

Put your pencil by the • and trace over the big letter. Do it again with different coloured pencils. Trace the other letters and then write the letter.














Hide and Seek

Find the ${\sf l}$ in each word and trace over it. Colour the pictures.











Letter Write – t

Put your pencil by the • and trace over the big letter. Do it again with different coloured pencils. Trace the other letters and then write the letter.













Capital Letter Write – T

Put your pencil by the ♦ and trace over the big letter. Do it again with different coloured pencils. Trace the other letters and then write the letter.













Hide and Seek

Write the letter \mathbf{t} in the gap to make a word. Draw a picture to match the word.



🔪 Letter Write – u

Put your pencil by the \bullet and trace over the big letter. Do it again with different coloured pencils. Trace the other letters and then write the letter.








Capital Letter Write – U

Put your pencil by the • and trace over the big letter. Do it again with different coloured pencils. Trace the other letters and then write the letter.







Hide and Seek

 $ar{f u}$ Write the letter f u in the gaps to make a sentence. Colour the picture.

Ar_n can be f_n.





Letter Write – y

Put your pencil by the • and trace over the big letter. Do it again with different coloured pencils. Trace the other letters and then write the letter.















Capital Letter Write – Y

Put your pencil by the • and trace over the big letter. Do it again with different coloured pencils. Trace the other letters and then write the letter.













Hide and Seek

Write the letter \boldsymbol{y} in the gap to make a word.



\lambda Letter Write – j

Put your pencil by the • and trace over the big letter. Do it again with different coloured pencils. Trace the other letters and then write the letter.









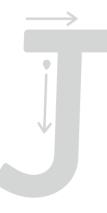




Capital Letter Write – J

Put your pencil by the • and trace over the big letter. Do it again with different coloured pencils. Trace the other letters and then write the letter.













Hide and Seek



 \blacksquare Write the letter **i** in the gaps to make words. Colour the pictures.

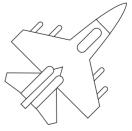
_am

_ug













Letter Write – k

Put your pencil by the • and trace over the big letter. Do it again with different coloured pencils. Trace the other letters and then write the letter.
















🔪 Capital Letter Write – K

Put your pencil by the • and trace over the big letter. Do it again with different coloured pencils. Trace the other letters and then write the letter.













Hide and Seek

 \mathbf{k} Write the letter \mathbf{k} in the gap to make a word. Draw a picture to match the word.



Letter Write

Put your pencil by the ♦ and trace over the big letter. Do it again with different coloured pencils. Trace the other letters and then write the letter.















Hide and Seek




Find all the Long Ladder letters hiding in the nursery rhyme. Circle them. Look out for any capital letters. Why are they there?

iltuyjk

Jack and Jill went up the hill.

Colour the pictures.





Letter Write – r

Put your pencil by the • and trace over the big letter. Do it again with different coloured pencils. Trace the other letters and then write the letter.













Capital Letter Write – R

Put your pencil by the • and trace over the big letter. Do it again with different coloured pencils. Trace the other letters and then write the letter.













Hide and Seek

Find the \mathbf{r} in each word and trace over it. Colour the pictures.
















Letter Write – n

Put your pencil by the • and trace over the big letter. Do it again with different coloured pencils. Trace the other letters and then write the letter.








🔪 Capital Letter Write – N

Put your pencil by the ◆ and trace over the big letter. Do it again with different coloured pencils. Trace the other letters and then write the letter.

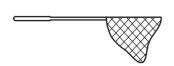




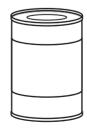


Hide and Seek

Find the n in each word and trace over it. Colour the pictures.












Letter Write – m

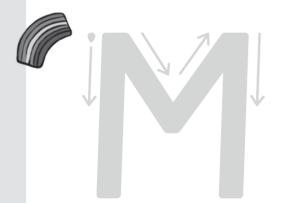
Put your pencil by the • and trace over the big letter. Do it again with different coloured pencils. Trace the other letters and then write the letter.





🔪 Capital Letter Write – M

Put your pencil by the ◆ and trace over the big letter. Do it again with different coloured pencils. Trace the other letters and then write the letter.







Hide and Seek


Write the letter **m** in the gaps to make a word. Draw a picture to match the word.



Letter Write – h

Put your pencil by the • and trace over the big letter. Do it again with different coloured pencils. Trace the other letters and then write the letter.



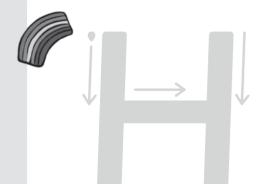






Capital Letter Write – H

Put your pencil by the • and trace over the big letter. Do it again with different coloured pencils. Trace the other letters and then write the letter.







Hide and Seek

Write the letter \mathbf{h} in the gaps to make a sentence. Watch out for the capital letter. Why is it there? Colour the picture.






Letter Write – b

Put your pencil by the • and trace over the big letter. Do it again with different coloured pencils. Trace the other letters and then write the letter.













🔪 Capital Letter Write – B

Put your pencil by the • and trace over the big letter. Do it again with different coloured pencils. Trace the other letters and then write the letter.













Hide and Seek

Find the \mathbf{b} in each word and trace over it. Colour the pictures.














🔪 Letter Write – p

Put your pencil by the • and trace over the big letter. Do it again with different coloured pencils. Trace the other letters and then write the letter.













Capital Letter Write – P

Put your pencil by the • and trace over the big letter. Do it again with different coloured pencils. Trace the other letters and then write the letter.







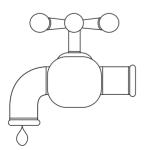






Hide and Seek

Write the ${\bf p}$ in each word. Colour the pictures.









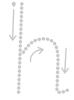
Letter Write

Put your pencil on the • and trace over the letters. Say the letter names.













Hide and Seek




Find all the Robot letters hiding in the story. Circle them. Look out for any capital letters. Why are they there?

rnmhbp

Colour the picture.

Red ran to see her Gran but she was in bed.





🔪 l etter Write – v

Put your pencil by the • and trace over the big letter. Do it again with different coloured pencils. Trace the other letters and then write the letter.













Capital Letter Write – V

Put your pencil by the \bullet and trace over the big letter. Do it again with different coloured pencils. Trace the other letters and then write the letter.













Hide and Seek

Write the letter \mathbf{v} in the gap to make a word. Draw a picture to match the word.

ri_er



🔪 Letter Write – w

Put your pencil by the • and trace over the big letter. Do it again with different coloured pencils. Trace the other letters and then write the letter.





Capital Letter Write – W

Put your pencil by the • and trace over the big letter. Do it again with different coloured pencils. Trace the other letters and then write the letter.



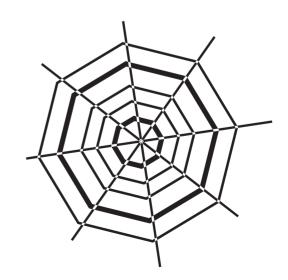


Hide and Seek



Write the letter \boldsymbol{w} in the gap and colour in the web.

I can see a _eb.





🔪 Letter Write – x

Put your pencil by the • and trace over the big letter. Do it again with different coloured pencils. Trace the other letters and then write the letter.













Capital Letter Write – X

Put your pencil by the • and trace over the big letter. Do it again with different coloured pencils. Trace the other letters and then write the letter.















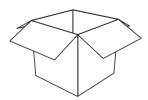
Hide and Seek

 $\mathbf{\lambda}$ Write the \mathbf{x} in each word. Colour the pictures.











🖣 Letter Write – z

Put your pencil by the \bullet and trace over the big letter. Do it again with different coloured pencils. Trace the other letters and then write the letter.













Capital Letter Write – Z

Put your pencil by the \bullet and trace over the big letter. Do it again with different coloured pencils. Trace the other letters and then write the letter.













Hide and Seek

angle Write the letter ${f z}$ in the gap to make a word. Draw a picture to match the word.

ebra



Letter Write

Put your pencil on the • and trace over the letters. Say the letter names.



Hide and Seek



 $ilde{f Q}$ Find the Zigzag letters hiding in the sentence. Circle them.



The fox and the zebra swim in the river.

Copy the sentence in your best handwriting.

Colour the picture.

